
Kerry Goulder Summer Bloom Block





- a story in every stitch






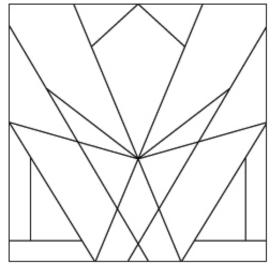


by Kerry Goulder www.kidgiddy.blogspot.com

Color Key:



Color Your Own:



Supplies & Accessories:

- 1 fat eighth of the Lagoon fabric
- 1 fat quarter of the Luna fabric
- 1 fat quarterof the Gold fabric
- Always use generous pieces as you are sewing and be sure to trim to the 1/4" seam when each stitch is completed.
- Trim each section before piecing together and trim when the block is complete.
- Sew each section separately and set the sections aside.
- Sew section A to B set aside, then section E to F and E/F to D.
- Sew section C to E/F/D accordingly.
- Sew the A/B side, to the finished C/D/E/F side.



